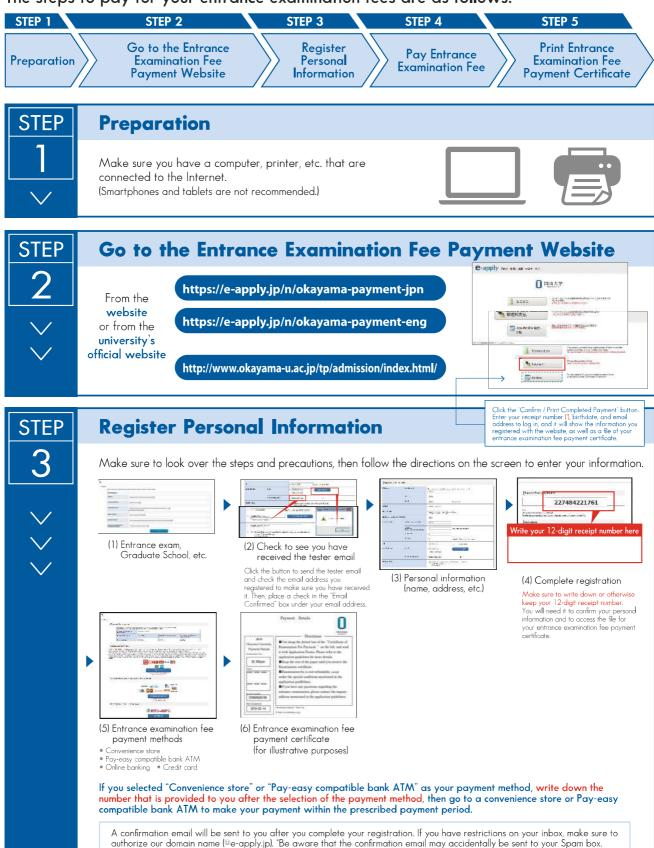
# **Paying for Entrance Examination Fees**

The steps to pay for your entrance examination fees are as follows.





#### **STEP**





## **Pay Entrance Examination Fee**

\*(3) and (4) apply only to payments made within Japan.

### Pay with Credit Card

Select this payment method when registering your personal information, and make your payment.

Accepted Credit Cards VISA, Master, JCB, AMERICAN EXPRESS, MUFG Card, DC Card, UFJ Card, NICOS Card









Payment complete after registration of personal information

#### 2 Pay through Online Banking

After registering your personal information, you will be taken directly to your bank's payment page. Follow the directions on the screen to make your payment.

Complete payment via the bank payment page

## 3 Pay at the Convenience Store

Write down or otherwise keep the number that is provided to you after you register your personal information, and use that number to make the payment at a convenience store.

- Pay at the cash register
- Pay using in-store self-service system

③ セブン・イレブン







Club Station



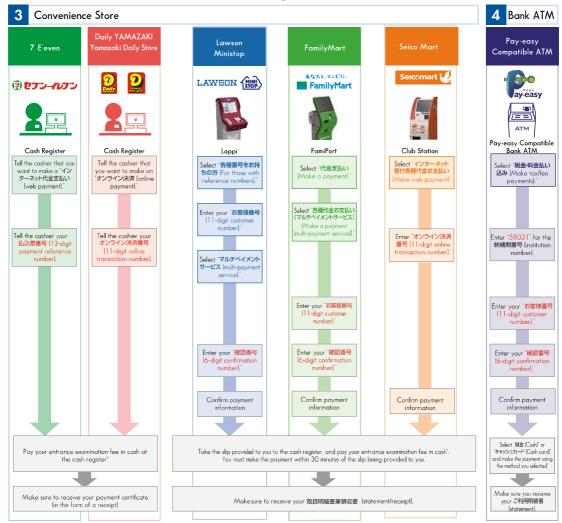
#### 4 Pay Using Pay-easy Compatible Bank ATM

Write down or otherwise keep the number that is provided to you after you register your personal information. Take the number with you to a Pay-easy compatible bank ATM, and follow the directions on the screen to make the



\*Accepted banks are listed on the page where you selected your

Enter the necessary information according to the instructions on the system/ATM, check that the information is correct, then pay your entrance examination fee.



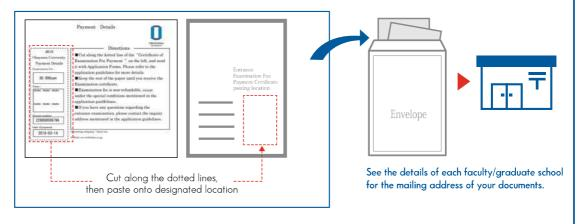
"Use your cash card if using a Japan Post Bank/bank ATM and making a cash payment of over 100,000 yen. The maximum for cash payments at convenience stores is 300,000 yen.

# STEP



# **Print Entrance Examination Fee Payment Certificate**

After registering your personal information, download and print the file provided to you after you pay your entrance examination fee. Cut along the dotted lines to get your entrance examination fee payment certificate, then paste it onto its designated location on the form. Send this document, along with all other application documents, via "書留·速達郵便 (registered express mail)" at the post office, within the application period. \*See the details of each faculty/graduate school for application deadlines.



# **Payment Complete**

Note

Your application will be deemed complete only when you have sent us the required documents (as listed for each faculty/graduate school) and the entrance examination fee payment certificate.

Your application is NOT complete after you have registered your information.

Payments can be made 24/7. The deadline for registering your personal information and paying your entrance examination fee is 5:00 P.M. (JST) on the last day of the application period (business hours differ according to convenience store, ATM, etc.). Make sure to send the necessary documents via postal mail within the period prescribed by each faculty/graduate school. Try to complete your application well in advance of the deadline.